

Innovative Heat Technology

MMM. Protecting human health.

Tradition, Quality, Innovation

Since its establishment in 1921, BMT Medical Technology s.r.o., the traditional manufacturer of medical and laboratory technology, has been gradually transformed from a small regional company to an international corporation.

In 1992, it became a member of the European MMM Group which has been operating on the world markets since 1954 as an important supplier of systems for the health care industry, science and research. With its comprehensive offer of products and services, sterilization and disinfection devices for hospitals, scientific institutes, laboratories and pharmaceutical industry, MMM Group has established itself as an outstanding quality and innovations producer on the global markets.

The knowledge and experience gained during the implementations of individual supplies for our customers all over the world, and the technical innovations have been permanently and positively influencing the development, construction and production of our devices. High level of our work has also been confirmed by the number of patents and industrial designs as well as an easy implementation of individual device adjustments.

MMM Group – excellence in medical and laboratory technology.

Basic Characteristics

Inner volume: 22, 55,111 litres Temperature range: from 5°C above ambient to 250°C (up to 300 ° C as an option) Door window Access port Ø 40 mm with shell outlet Inert gas connection Pressure-resistant inner chamber Large-surface door overpressure valve "Ventiflex" Inner chamber: stainless steel DIN 1.4571 (AISI 316 Ti)

VACUCELL[®] EVO

Vacuum Drying Oven with Automatic Temperature and Vacuum Control

The VACUCELL® device is designed for perfect drying of materials, parts and samples up to constant weight, in vacuum, with possible protective atmosphere in inert gas. The VACUCELL® line is characterised by noise-free operation and fine heating and it offers equal and safe drying of thermo-labile, oxidation-sensitive or powder materials in laboratories, as well as shape-complicated products with many holes and threads in industry. The device offers high service comfort and exact regulation of temperature and vacuum and that is why it is suitable even for demanding and exact tests and processes. The device can be implemented in pharmaceutical, cosmetic, chemical, electro technical, petrochemical, air and tobacco industries, in the field of redevelopment technologies, space research and manufacture of health and medical means. On request, the device can be completed with a "Vacustation" base, with or without selected vacuum pump type. The devices of the VACUCELL® line meet the requirements of technical and legislative regulations in the CR and EU as well.

Applications

Pharmaceutical Industry

Drying of primary materials and finished products without air access.



Cosmetic Industry Extraction of scent concentrates for perfumes production

Redevelopment Technologies

Low-temperature drying of devices and electronic components, archive paper prints after natural disasters (like floods, fire extinguishing with water).



Since

Eno

Φ

acuc

Petrochemical Industry

Division of hydrocarbons, drying of temperature – instable resins and solvents under lower temperatures in vacuum.



Aerospace Industry

Fine drying of precise components of titan and duralumin after washing, before assemblage in clean premises, drying of rocket fuels components without oxygen access.





Electronic Industry

Low-temperature drying of electronics boards at 80°C.



Manufacture of Health and Sanitary Means

Testing of contact lens, low-temperature drying of primary materials for implants.



Plastic Processing Industry

PET analyses, nano-compounds obtaining.



Chemical Industry

Fine drying of labile compounds without oxygen access.



Tobacco Industry

Drying of tobacco samples in quality control laboratories.



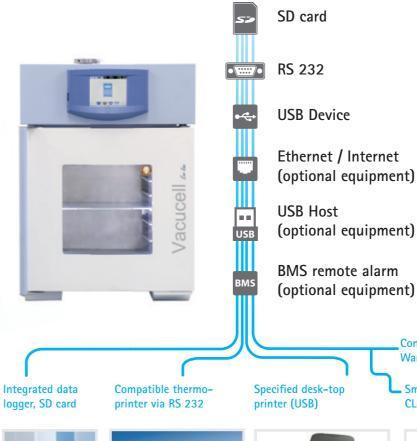
The New Control System Offers

- 5.7 inch (14.5 cm) touch screen display
- Microprocessor Fuzzy logic process control
- Intuitive control via colour icons
- Graphic configuration of a new program
- Transparent displaying of data course at the cycle
- Protective thermostat class 3
- Acoustic and visual alarm
- Multi-level users administration (corresponding to FDA 21 Part 11)
- Keyboard lock against unauthorised handling

- Data encryption and non-manipulability (corresponding to FDA 21 Part 11)
- Up to 100 programs and up to 100 segments for each program
- Yearly data logger in graphic and numeric form
- On-line or off-line data export
- Prepared service programs for fast diagnostics of faults
- Easy service diagnostics including remote access
- Multi-language communication
- Printing of protocols in PDF format via Warmcomm 4.0
- Easy user configuration of the device

- SD memory card, USB Host and RS 232 standardly included
- USB device or Ethernet interface with own IP address for remote data transfer. control and diagnostics (optional equipment)
- Programming of ramps, real time and cycling
- Main ON/OFF switch for security reasons
- Device state LED indicator

Connectivity







WarmComm 4.0

Universal data administration for BMT/MMM heating technology devices




- Validation documentation IQ/0Q

Data Output




Thanks to use of state-of-the-art electronic components, the VACUCELL® EVO device has no limitations in data peripherals connections. The basic configuration contains the traditional and reliable interface RS 232, USB Device and an SD card as a data carrier. There is also available the USB Host port two-directional USB communication and the Ethernet (RJ 45) interface for remote connection. The proper IP address allows easy connection to a PC or selected printer, respectively other ordinary data peripheral (Smartphone, Netbook, etc.). Thanks to open platform and adjusted data format it is also possible to configure remote connection and with data online, in remote mode (Internet).

Connection of software WarmComm 4.0 Smartphones **CLC** monitor remote (internet)





Main Switch and Data Interface



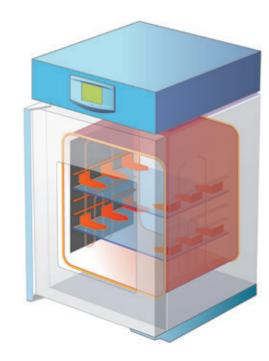
Well-organised service space with accessible connection points



Simply removable inner sides of the chamber

Patented System of Heat Transfer by Direct **Conduction Servotherm**

Fast and uniform heat transfer to samples under any pressure conditions is the basic parameter of every vacuum drying oven. Another key element is the whole chamber heating, so as to avoid residual steams condensation on chamber walls. Our designers developed a simple but intelligent system of shelves fixation in the chamber, meeting the parameters of fast heat transfer under low production costs. The shelves do not include any heating elements or electric connectors and that is why they can be easily removed without functionality



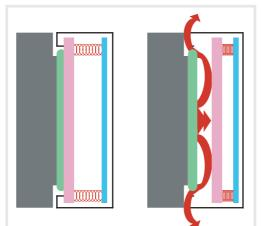
limitation caused by damaging of electric elements inside of the chamber. Everything is placed outside the chamber. The stainless steel chamber is heated by powerful heating elements, fixed on external surface of the chamber. The heat passes through the chamber material and heats its complete inner surface. Aluminium shelf carriers set to inner wall of the chamber absorb significant portion of heat thanks to contact with the chamber surface. Thanks to large contact surfaces and their own weight, the precisely manufactured aluminium shelves create ideal conditions for heat transfer to the material of the shelves and in case of high temperatures they arrange sufficient dilatation of shelves discouraging thermal deformations. Sufficiently thick body of the shelf then distributes the heat in its whole surface and it is prepared to transfer heat to the samples in the chamber. The unique solution, which is highly demanding for exact workshop processing only, is simultaneously easily demountable for cleaning and it is ready for adding or removing shelves depending on current needs of the user. Simultaneously, the solution prevents development of cool spots in the chamber and avoids risk of condensation and samples contamination. The shelves are made of high-quality brushed aluminium, allowing extremely fast heat transfer. In case



of aluminium corrosion risk in aggressive environment we recommend ordering of a stainless steel set (shelves + side walls) instead of the aluminium set for the chamber.

Door Safety System Ventiflex with Large-Surface Overpressure Valve

The door construction of all the MMM/BMT drying ovens meet all and any safety regulations of the EU. The four-point door fixation to the shell, patented traditional system of two door locks with a large handle and an inner panel of the door fixed independently on the door shell these are the elements supporting excellent ergonomics of daily device door handling and while respecting the manufacturer's instructions they arrange maximal safety of drying and samples heating. But anyway, under some circumstances there may occur an undesirable reaction of samples with air oxygen and development of intensive overpressure in the chamber. In case of such an overpressure occurrence, VACUCELL® represents a unique solution exceeding standard safety limits. An inner panel of stainless steel frame and 2 cm thick armed glass is mounted on the door body using four guide rails and four strong springs. In case of undesirable overpressure in the chamber, the four strong springs release the armed glass panel from its position on the sealing in the chamber and they allow excessive gas release to the atmosphere. In this way, there is completely eliminated the risk of further accumulation of pressure in the chamber and



possible explosion causing the device deformation. In this way, the inner panel creates a large-surface overpressure safety valve. In the course of standard work, the armed glass perfectly seals on special silicon sealing of the chamber and so it develops conditions even for work in extreme vacuum

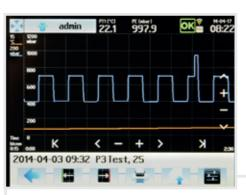
• Sealing • Armed glass • Door body • External door shell

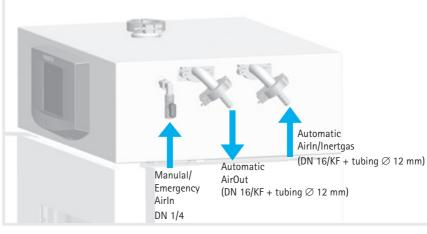
with low pressure loss. Another advantage is the fact that the user may use such a constructed door window, protected from the outside by hardened acrylic glass for samples monitoring. The window may optionally be equipped LED lighting of the chamber, switched by touch chip directly on the window surface.



Automatic Pressure Regulation

The new VACUCELL® EVO device is equipped with automatic pressure regulation system. According to user-set program configuration, the microprocessor-controlled automatics controls two precise pressure valves Danfoss. In this way, the system allows highly precise pressure decrease (negative regulation) or pressure increase (positive regulation) in the chamber. These cycles may be repeated as needed and together with temperature regulation there may be set any pressure and temperature conditions. For example, after heating up it is possible to repeatedly dry the industrial samples with complex hollows, to dry pharmaceutical material on exact pressure level or to use a pressure ramp to slowly aerate dried powder materials. In the device configuration, it is also possible to setup monitoring of any safe limit of heating depending on vacuum reached for concrete chemical substances. If it is necessary to heat material in inert atmosphere, just connect the device to input valve (IN) for inert gas intake and the control system of the device will keep the inert atmosphere for the whole time of the cycle duration. Each device configuration also includes the possibility of pressure regulation hysteresis adjustment, i.e. a regulation range within which the device will keep the pressure level in the chamber during tests under constant pressure - e.g. 10 mbar +/-5 mbar.





If it is necessary to interrupt drying of samples, it can be done semi-automatically directly from the control panel or manually, using an additional valve to aerate the chamber and open the door of the device.

Vacuum Sources

Vacuum drying oven needs a vacuum source. The vacuum pump (vacuum source) is not included in basic equipment of the device. The device delivery includes two stainless steel flanges DIN 16 with an extension (\emptyset 12 mm) and flexible silicon hose, length 2,5 m. Suction in the chamber can be reached using any available vacuum pump that must be installed in such a way that it is connected to the outlet extension of the vacuum pump and simultaneously to the built-in socket in the device (voltage 230 V or 115 V according to nominal voltage of the drying oven). In this way, the automatics of the device may actively monitor the pressure level in the device chamber and - depending on configuration reduce vacuum pump wear and tear by continuous switching on and off. But naturally, the central source of vacuum in a lab (if available) can also be used as a vacuum source. In this case, the device will regulate the vacuum level in the chamber through the automatic valve only.

Recommended vacuum pumps Vacuubrand (accessories)



Diaphragm vacuum pumps for chemical substances manufactured by VACUUBRAND are designed for use in labs while working with chemical substances. Their construction with fluoropolymers makes them very resistant to chemical vapors from inlet to exhaust and very tolerant to condensates. Our two-, three- and four-stage pumps also have a gas ballast valve that provides continuous purge with minimal impact on ultimate vacuum when working with condensable vapors. Pumping chambers are hermetically separated from the drive system ensuring long lifetimes of mechanical parts. Most importantly, diaphragm pumps are oil-free, for vastly reduced service demands compared with oil-sealed pumps. They eliminate the cost of water and its contamination well-known from water-jet aspirators, and the waste-oil disposal of rotary vane pumps.

Typical applications are rotary evaporators, vacuum concentrators and vacuum drying ovens. The separator at the inlet (AK), made of glass with protective coating, retains particles and liquid droplets. The waste vapor condenser at the outlet (EK) is highly efficient and compact. The condenser enables near-100-percent solvent recovery, efficient recycling, and active protection of the environment.

Performance features:

- outstanding chemical resistance and superior vapor tolerance
- high performance even at low vacuum levels
- optimized vacuum even with gas ballast for condensate purge
- whisper quiet and very low vibration ٠
- excellent environmental friendliness due to efficient solvent recovery







Vacuubrand MD 4C NT AK+EK (3,4m³/h, attainable vacuum 1,5 mbar)

Accessories Included

Each VACUCELL® EVO device is delivered with standard equipment that does not have to be additionally ordered and it is included in the delivery:

SD card

sensor



Safety system Ventiflex



Communication ports RS 232 and USB Host



High-strength stainless steel chamber AISI 316 Ti





Manual/emergency aeration valve



Multi-conductor temperature

Socket for vacuum pump connection and control



System Servotherm including Al shelves and Al sides (side plates)



Door window

Universal stainless steel access

port DIN \oslash 40 mm

Optional Equipment

Automatic vacuum regulation,

including two flanges DIN 16

and silicon hoses (\emptyset 8×18mm)

Thanks to modular construction of our device, VACUCELL® EVO may be additionally equipped with many additional options depending on your preferences. 8. External printer

- 1. Flexible temperature sensors
- 2. Set of sides and shelves stainless steel 9. Multi-point temperature measuring AISI 316 Ti
- 3. Extended data module: USB Device, Ethernet
- 4. Mechanical door lock
- Electromagnetic door lock 5.
- Servotherm shelves (Al or stainless steel) 6.
- 7. Programmable inner socket


















Technical Parameters

	VACUCELL [®] EVO (VU EVO) 22, 5	5, 111					
	volume	Approx. I	22	55	111		
Technical data	width	mm	340	400	540		
Internal space - chamber, stainless steel	depth	mm	260	320	410		
DIN 1.4301 (AISI 316 Ti)	height	mm	300	430	480		
	width	mm	560	620	760		
External dimensions	depth	mm	500	560	650		
(including door and handle, feet)	height	mm	mm 780 9				
De alta ma d'incanaiana	width	mm	510	990	990		
Package – dimensions (three-layer carton)	depth	mm	690	830	830		
	height (incl. palette)	mm	870	1300	1300		
Weight	nett	Approx. kg	68	101	133		
Weight	brutt	Approx. kg	91	186	218		
	shelves	max. No.	5	7	8		
Shelves	standard equipment	psc.	2	2	2		
	min. distance between shelves	mm	36	43	43		
	storage area	mm	280×236	340×296	480×386		
Maximal load	for a shelf	kg	20	25	25		
	total inside of device	kg	35	45	65		
Number of outer metal doors	psc.	1	1	1			
Floot includes	max. power	W	800	1200	1800		
Electrical data	mains 50/60 Hz	V	115/230	115/230	115/230		
IP Code		IP20	IP20	IP20			
Temperature data							
Working temperature	from 5°C above ambient	to °C	250	250	250		
Temp. deviations acc. to DIN 12 880 from	in space at 100°C	± °C	2	2	3		
working temperature (Al racks, pressure	in space at 200°C	± °C	5	6	7		
5-10 mbar) **)	in time	± °C	0,4	0,4	0,4		
Temp. deviations acc. to DIN 12 880 from	in space at 100°C	± °C	10	10	11		
working temperature (stainless racks, pressure	in space at 200°C	± °C	18	23	*		
5-10 mbar) **)	in time	± °C	0,5	1	1		
Time of rise onto 98% voltage 230 V	onto temp. 100°C	min	60	65	110		
- Al racks, pressure 5-10 mbar	onto temp. 200°C	min	80	86	130		
Time of rise onto 98% voltage 230 V	onto temp. 100°C	min	130	140	170		
- stainless racks, press 5-10 mbar	onto temp. 200°C	· · · · · · · · · · · · · · · · · · ·		180	220		
	at 100°C	W	150	260	370		
Heat emission	at 200°C	W 300		520	750		
Device noise level		dB	<55	<55	<55		
	vacuum connector	DN mm (KF)	16	16	16		
Vacuum connection	max. attainable vacuum	mbar	<5.10-4	<5.10-4	<5.10-4		
	chamber leakage	mbar.l.s-1	<5.10-3	<5.10-3	<5.10-3		
		DN mm (KF)	40	40	40		
Measuring access port			+0	+0	10		

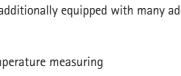
Note: All technical data are related to 22°C ambient temperature.

- *) Not measured
- **) Heat transport to sample in shelves under vacuum is performed through shelves leads; that is why the above stated temperature variations apply to temperatures on shelves, the temperature of samples depends mainly on their physical characteristics and on contact with the shelf.

The values may differ depending on specific charge and media parameters.

Change in the design and make reserved.

PC 3003 Vario Select



- 10. Protocols IQ/OQ
- 11. Vacuum pumps Vacuubrand MZ 2C NT AK+EK, MD 4C NT AK+EK,
- 12. Vacustation base case
- 13. Inner lighting of the chamber
- 14. Software WarmComm 4.0













CE

shelves surfaces; the measuring sensors must be in perfect heat-conductive contact with the shelf surface. Samples placed on shelves must also be in perfect contact with

Make Acquaintance With Our Further Offers ...

Unique Line Cell											(CE					
Designation	Type marking	Laboratory case type	ECO line EVO line	Linie Standard Linie Comfort	Natural air circulation	Forced air circulation	Temperature range in°C (Optional equipment)	Volume 22 (I)	Volume 50 (l)	Volume 55 (l)	Volume 111 (I)	Volume 190 (I)	Volume 222 (I)	Volume 404 (l)	Volume 707 (I)	Volume 1,212 (I)	
drying, tempering, sterilization	ECOCELL [®]	drying oven	•		•		5*-250/300	•		•/	•		•	•	•		
	DUROCELL	drying oven with protective layer of inner space EPOLON			•		5*-125	•		•	/		•				
	VENTICELL®	drying oven				•	10*-250/300			`	·		`	`	`	•	
	STERICELL® ***	hot-air sterilizer				•	10*-250	•		/	•		•	>			
	VACUCELL®	drying oven with vacuum					5*-250/300			`	·						
incubation	INCUCELL®	incubator / biological thermostat			•		5-100			`	·		·	`	·	·	
	INCUCELL® V	incubator / biological thermostat				•	10-100			`	`		•	`	`	·	
	FRIOCELL®	incubator with cooling				•	0-100 (-20)			`	`		`	`	`	•	
	CLIMACELL®	incubator with cooling and controlled humidity				•	0-100 (-20)				•		·	` .	·		
	CO2CELL**	incubator with CO ₂ atmosphere			•		5*-60		•			•/•					

The above stated technical data apply and they are valid at the temperature of 22°C above the exterior temperature

** manufacturer MMM Medcenter Einrichtungen GmbH, Semmleweisstrasse 6, D-82152 Planegg / Munich, tel.:+49 89 89 92 26 20, e-mail: medcenter@mmmgroup.com

*** the STERICELL® line also meets European Directive 2017/745 (MDR) for medical devices

(€0123

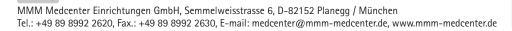
Make acquaintance with our further offers...



MMM Group

11 B .

11 H.



VACUCELL EV0_04/2025_EN/PR